

# Creating a Safe Environment (for Volunteers) Online Training Instructions

All adult volunteers working with children, youth, or vulnerable adults need to complete the same training—whether they are new, renewing after three years, working with children/youth, or working with vulnerable adults. In-person training remains an option, and it is the only option for teen volunteers.

#### Introduction

There are five courses in the training:

- 1. Meet Sam
- 2. It Happened to Me
- 3. Exploitation in Elder-Serving Programs
- 4. Abuse Risk Management for Volunteers
- 5. DOR policies Volunteers

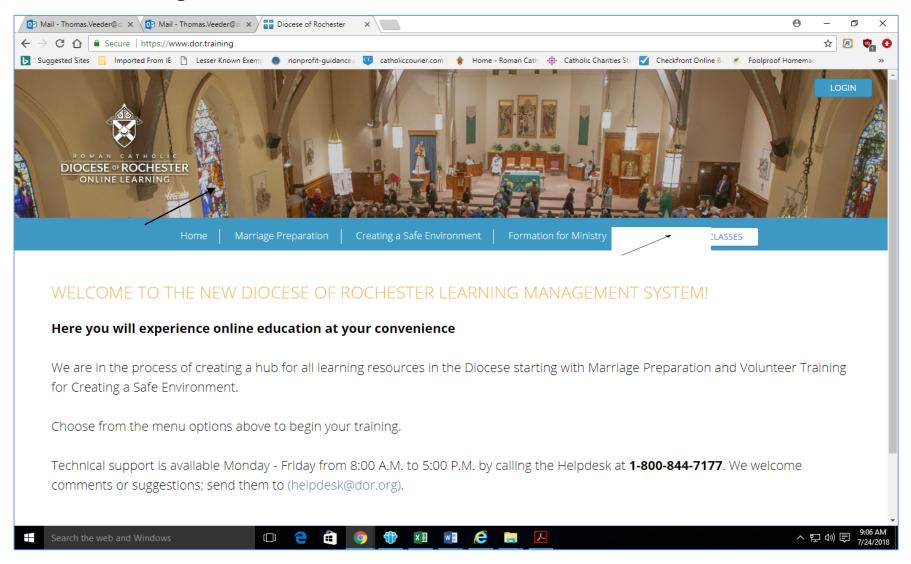
The first four courses include action plans. These are for your enrichment. You may choose to print them or not. If you open an action plan, simply close it to return to the training.

If you have any difficulty, please call the DOR Help Desk at 1-800-844-7177 for assistance.

### To Access the training:

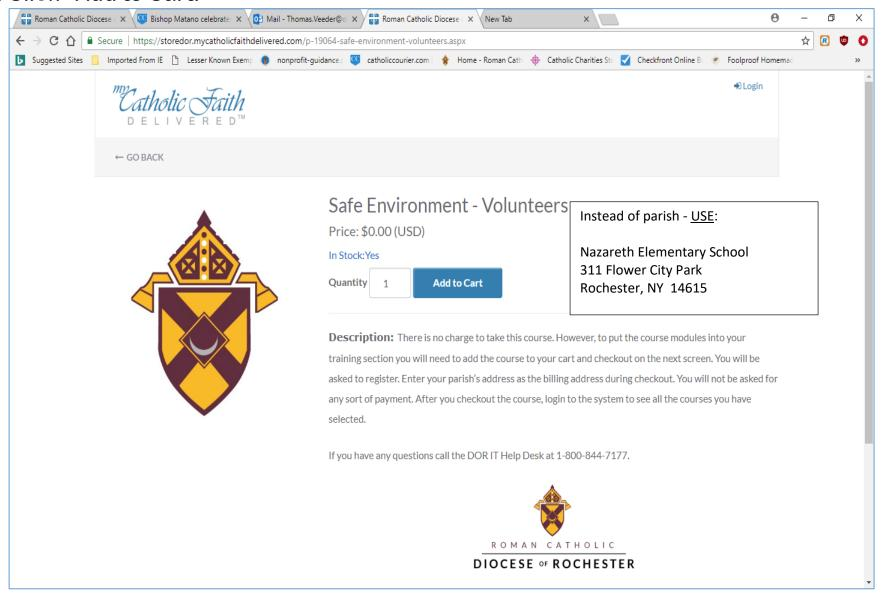
- 1. In the address bar of the web browser\*, type the address <a href="www.dor.training">www.dor.training</a>.

  \*Use Internet Explorer, not Google.
- 2. Click "Creating a Safe Environment" in the blue bar.

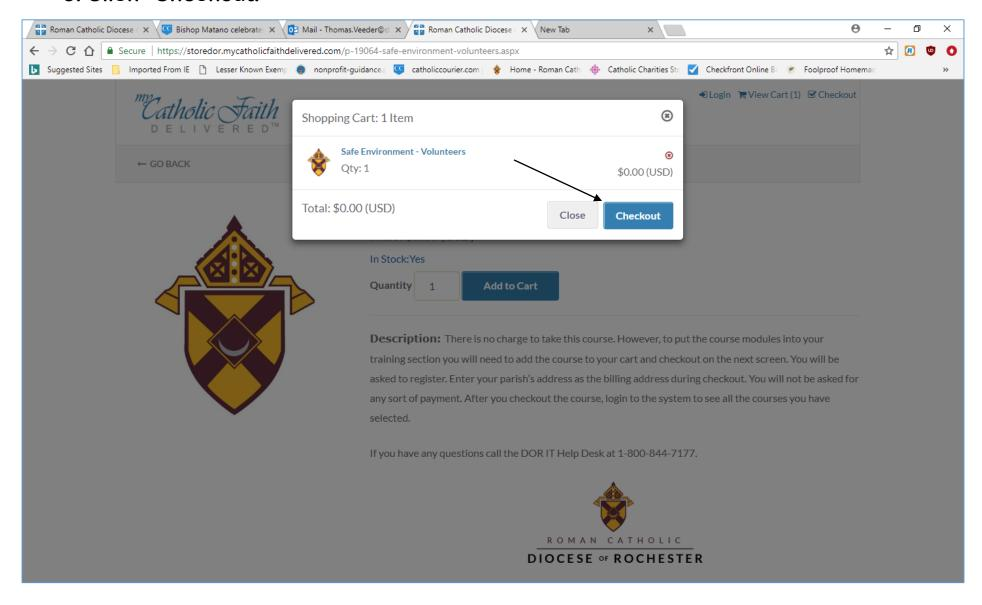


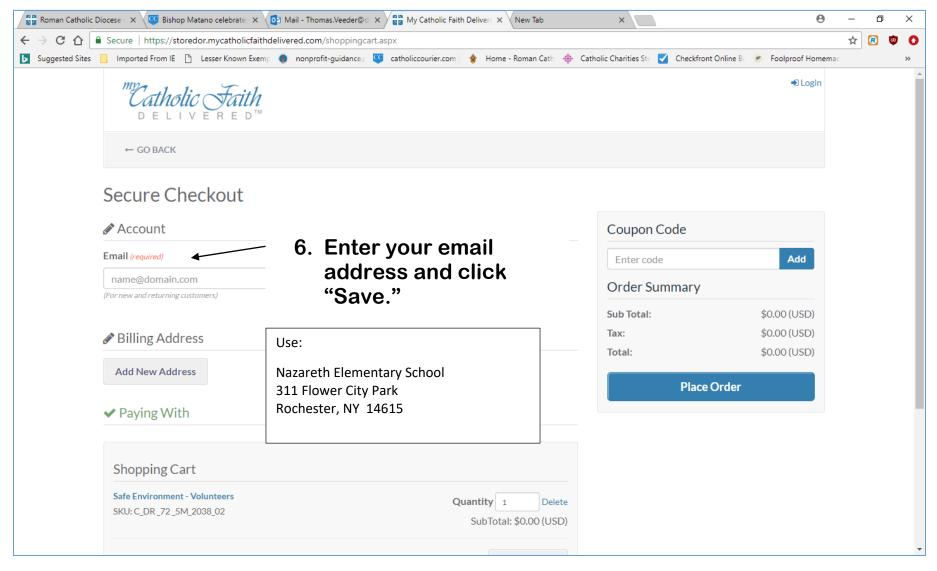
# 3. Scroll down to select the English or Spanish version and click "Register Now."

4. Click "Add to Cart."



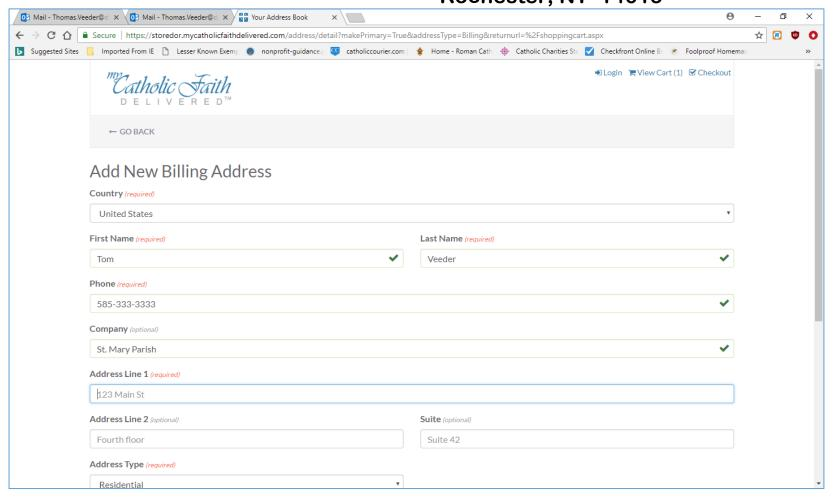
#### 5. Click "Checkout."



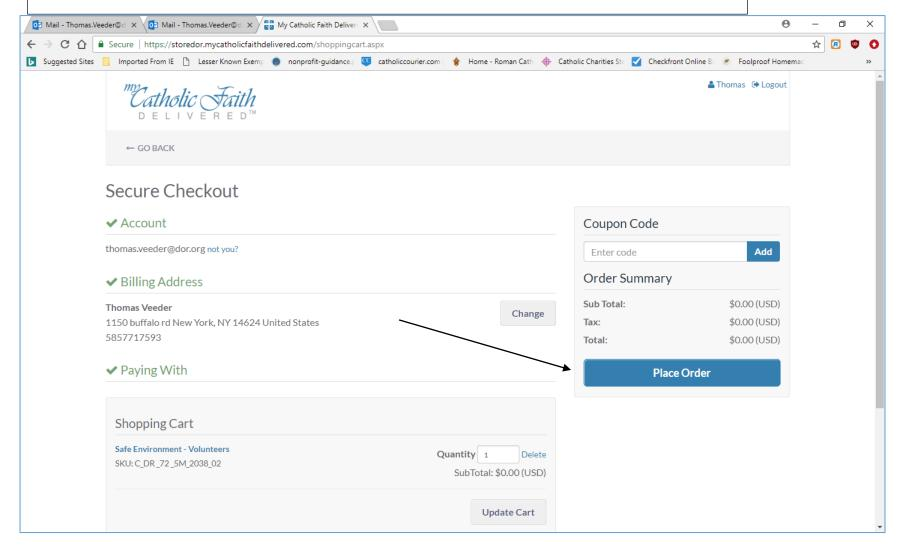


7. Enter a password and click "Create Account" if this is your first time. Your password must be between 8 and 20 characters. It must include at least one uppercase letter, one lowercase letter, one number, and one special symbol (# \$ % ^ & \* @ ! ~) are acceptable). \*\*\* Remember your password.

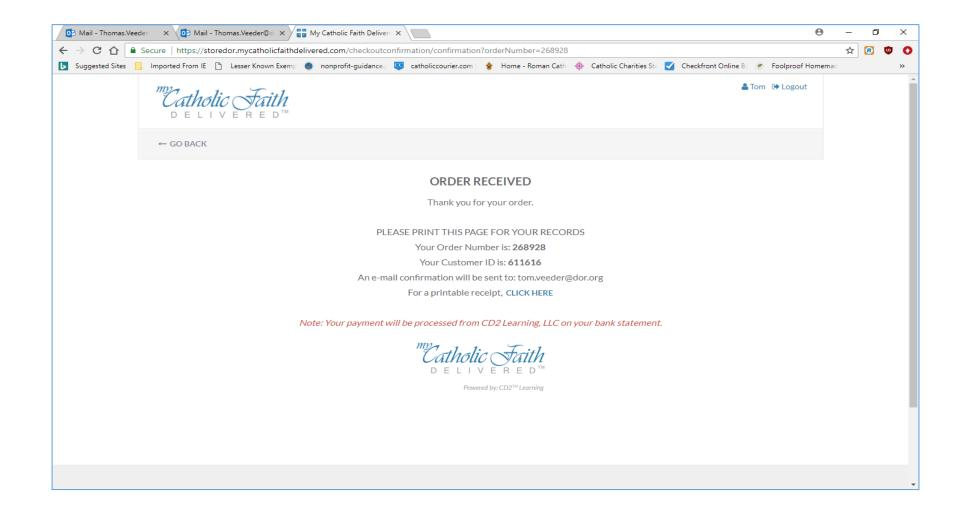
8. Click "Add New Address."
Enter your name and the address of your Parish/School/Ministry. Remember there will be no cost for this training. Use: Nazareth Elementary School
311 Flower City Park
Rochester, NY 14615



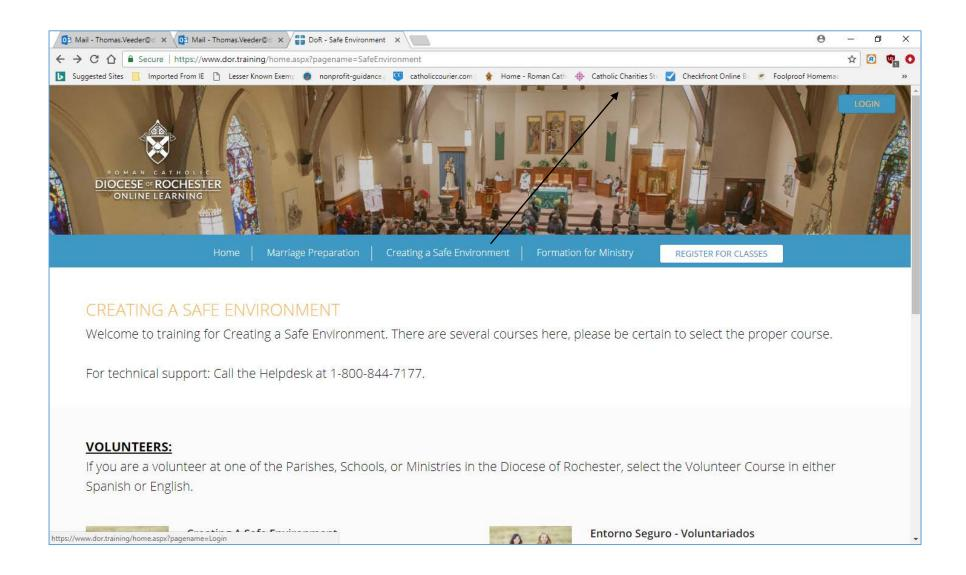
- 9. Click Place Order.
- 10. Note: This setup is lengthy but you will only need to do it once.

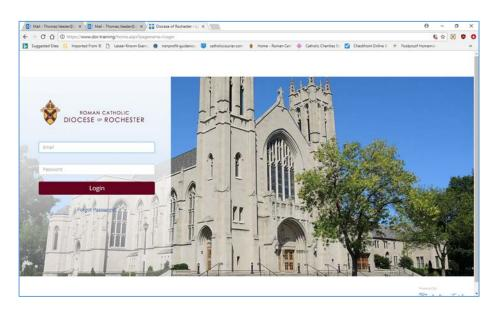


11. You do not need to print the receipt since there is no cost. Some other trainings require payment. Safe Environment does not.



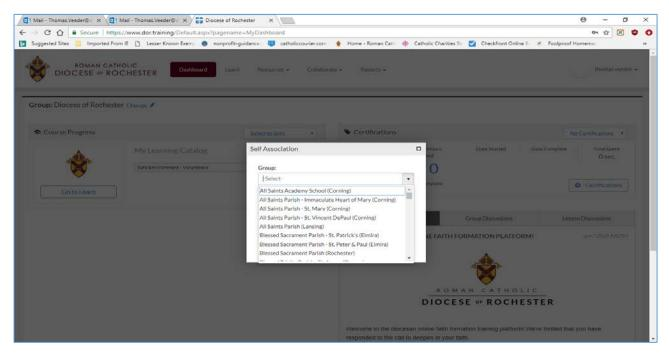
- 12. Close everything and open a new browser. **Do the following any time you want to re-enter your safe environment training.** Enter <a href="www.dor.training">www.dor.training</a> to get to the original screen.
- 13. Choose "Login" in the upper right corner to access your courses.



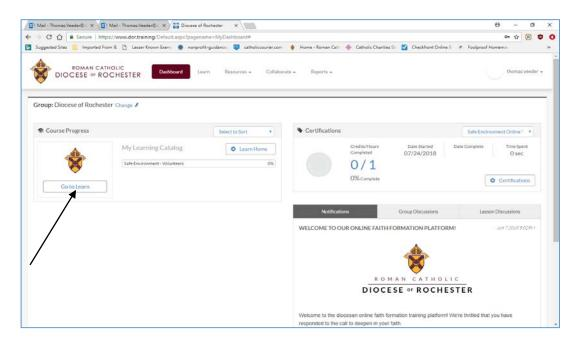


14. Enter your email address and the password you just created.

# You will be asked to select your parish/school/ministry.



## 15. Click "Go to Learn" to begin your training.



#### **Notes:**

You must complete all five parts of the safe environment training for volunteers. Please do these in order. Each of the first four courses ends with quiz questions. To go to the next course, click the button that says "return to activities" in the top left corner.

You may stop and log out between courses.

When you have completed all five parts, please print your certificate and give a copy to Nazareth's Creating a Safe Environment Coordinator, Sister Dolores Ann Stein, RSM, 311 Flower City Park, Rochester, NY 14615 or drop it at the school office. Also be sure to send in a copy of your signed Code of Conduct and the Authorization to Release Paper.

Thank you for your ministry!